# Autumn 2 - Let's Celebrate

**CHRISTMAS** 

Possible Themes & Interests (Based on interests the children have had in past years)



BONFIRE NIGHT/FIRE SERVICE



DIWALI







Books following possible






















themes.

**Suggested Texts** 






































Autumn 2 Literacy texts









+ Daily songs, nursery rhymes and school/class songs.

Child led interests covered during the half term:

# PRIME AREAS

Area of	Objectives/skills	Revisit/ongoing throughout	<u>B</u> On track	est fit assessme	nt extra focus
learning		the year	Officials	HOL OII LIACK	assessment needed
Communication and Language	Listening: Listen in familiar and new situations. Engage in stories that are familiar and new with interest and enjoyment. Attention: Maintain attention in new situations e.g., whole school assembly or PE sessions in the hall. Shift attention when required e.g., when given a clear prompt - 'name'. Respond: Make relevant comments when listening to a story and can answer 'why' questions. Link events in a story to their own experiences. Ask questions to find out more and to check they understand what has been said to them. Respond to others appropriately in play. Engage in story times. Engage in non-fiction book. Understanding: Follow instructions or a question with 2 parts in familiar situations. Speaking: Use intonation to make meaning clear to others. Start a conversation with peers and familiar adults and continue it for many turns. Use simple conjunctions in talk to link thoughts 'and' 'because'. Retell a simple event e.g., how scratched knee' Recognise words that rhyme or sound similar E.g., "Cat and hat". Develop social phrases – "Good morning, how are you?"	Learn new vocabulary Use new vocabulary in different contexts. Use new vocabulary through the day in discussions and conversations. Learn new rhymes, poems, and songs. Listen to and talk about stories to build familiarity and understanding.			
Personal, Social and Emotional Development	Express feelings:  Can show concern for others and show awareness of how their actions may impact on others.  Talk with others to solve conflicts.  Can identify how they are feeling on the zone of regulation board.  Beginning to express their feelings and consider the perspectives of others.  Manage behaviour:  Begin to take turns and share resources.  Can usually tolerate delay when needs are not immediately met.  Self-awareness:  Can talk about what they are doing and why.  Independence:  Can independence:  Can independently choose areas they would like to play in or resources they would like to use.  Can say when they help.  With some support can get dressed and undressed for PE sessions.  Can follow instructions with 2 parts.  Collaboration:  Begin to share and take turns.  Social skills:  Continue to build constructive and respectful relationships.  Seek familiar adults and peers to engage in conversations and ask for help.  Jigsaw Theme – Celebrating Difference  Covering Identifying talents, Being Special, Families, Where we live, Making Friends, Standing up for yourself.  Key Vocabulary:  Different, Special, Proud, Friends, Kind, Same, Similar, Happy, Sad, Frightened, Angry, Family	Continue to develop skills of using gestures, nonverbal communication, facial expressions, body language, appropriate language, and vocabulary; to listen to others, speak to peers and adults and engage in discussions in a positive way.  Introduction of 3 <sup>rd</sup> zone of regulation			

# Books used -

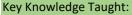












- Know what being unique means
- Know the names of some emotions such as happy, sad, frightened, angry
- Know why having friends is important
- Know some qualities of a positive friendship
- Know that they don't have to be 'the same as' to be a friend
- Know what being proud means and that people can be proud of different things
- Know that people can be good at different things
- Know that families can be different
- Know that people have different homes and why they are important to them
   Know different ways of making friends
   Know different ways to stand up for myself

### Social and Emotional Skills

- Recognise emotions when they or someone else is upset, frightened or angry
- Identify and use skills to make a friend
- Identify some ways they can be different and the same as others
- Identify and use skills to stand up for themselves
- Identify feelings associated with being proud
- Identify things they are good at
- Be able to vocalise success for themselves and about others successes
- Recognise similarities and differences between their family and other families

#### RE – F4 Which times are special and why? (6 lessons Using Natre – Why do Christians perform nativity plays at Christmas?

In this unit, the children will learn the key events from the Christian Christmas story. They will find out about the term incarnation (God come to earth as a human and as God) and learn about the Christian belief that this happened in Jesus. The children will learn about who Christians believe first visited Jesus in the stable and why. They will find out about the timeline of the story and that most Christians believe that the wise men/Magi arrived when Jesus was one or two years old. By the end of the unit, children will understand that some stories change over time and that it is important for believers to return to and study the original text. They will find out that some Christians perform nativity plays to retell the story so that others can find out more about the Christian belief of incarnate.

# Physical Development

Develop their small motor skills so that they can use a range of tools competently, safely, and confidently. Suggested tools: pencils for drawing and writing, paintbrushes, scissors, knives, forks, and spoon.

Continue to develop overall body-strength, balance, co-ordination, and agility through use of outdoor play equipment.

Complete separate fine motor writing assessment.



Develop the overall body strength, co-ordination, balance, and agility needed to engage successfully with future physical education sessions and other physical disciplines including dance, gymnastics, sport, and swimming.

Revise and refine the fundamental movement skills they have already acquired: rolling, crawling, walking, jumping, running, hopping, skipping, climbing.

# **REAL PE FOCUS**

Social Cog Focus – taking turns and sharing.

#### **Unit 2 Socia**

I can play with others and take turns and share with help.

Dynamic Balance to Agility Jumping and Landing

I can achieve good take off and height.

I can land with balance and control.

I can land softy and quietly.

#### **Static Balance Seated**

I can balance with hands/feet up for 10 seconds.

I can balance with minimum wobble (control).

I can maintain balance without strain.

Social Cog - Real Dance - Monday

**Real Dance** 

Shapes Solo

I can perform with balance and control when holding a shape and when moving between shapes / landing.

I can perform a diverse range of different standing and floor shapes with partners.

I can perform a wide range of standing and floor shapes.

I can move smoothly and fluently when moving between shapes.

# **Specific Areas**

# Literacy COMPREHENSION Experience and respond to different types of books, e.g., story books, factual/real-world books, rhyming and non-rhyming stories, realistic and fantasy stories. Respond to 'who', 'where' 'what' and 'when' questions linked to text and illustrations. Make simple inferences to answer yes/no questions about characters' emotions in a familiar picture book read aloud to them, with prompts. Sequence two events from a familiar story, using puppets, pictures from book or role-play. WORD READING Read individual letters by saying the sounds for them. Re-read books to build up confidence in word reading, fluency, understanding and enjoyment.



Blend sounds into words, so that they can read short words made up of known letter-sound correspondences. Read a few common exception words matched to our phonic programme.

Read books consistent with their phonic knowledge.

#### WRITING

#### **Emergent writing**

Copies adult writing behaviour e.g., writing on a whiteboard, writing messages.

Makes marks and drawings using increasing control.

Know there is a sound/symbol relationship.

Use some recognisable letters and own symbols.

Write letters and strings, sometimes in clusters like words.

#### Composition

Orally compose a sentence and hold it in memory before attempting to write it.

#### Spelling

Orally spell VC and CVC words by identifying the sounds.

Write own name.

#### Handwriting

Form letters from their name correctly. Recognise that after a word there is a space.

#### Helicopter stories progression

Adults are dictated to by the child, the adult says each word as it is written, pointing out gaps and punctuation.

Re-reading and scanning and checking writing. Child begins to write the initial sound of a word and the adult continues to write the other parts of the story.

Literacy Leaves –Additional planning is provided for this. Children will look at Look Up! Ning and the Night spirits and

#### Phonics


## Level 3 Twinkl

First Week back is revisiting level 2
Know grapheme phoneme correspondence of 19 letters.
Blend with known letters for reading VC and CVC words.
Orally segment for VC and CVC words for spelling
Know high-frequency common words (the, to, no, go).

Continue to develop general sound discrimination, rhythm and rhyme, alliteration, voice sounds, oral blending, and segmenting.

Intervention groups x3 a week
Revisit Level 2


# Mathematics




NCTEM & White Rose Maths




























Develop confidence in using manipulatives, graphical representations, subitising and exploring pattern.

Counting real life objects, subitising and counting objects that are identical before moving onto objects with slight differences such as size or colour.

Children encouraged to put objects into a line when counting so there is a clear start and end point.

Five frames used to support and compare numbers within 5.

Numerals introduced but not expected to write them at this stage.

Informal jottings/drawings to record thinking.

When counting continue to learn that the final number they say names the quantity of the set.

	Coverage NCETM and White Rose units for shape.	Continue to count, subitise and compare as they explore one more and one less.		
	NCETM Subitising – objects and sounds Shapes with 4 sides (block 6) Comparison of sets just by looking. Use the language of comparison – Shapes with 4 sides (block 6) Counting, ordinality and Cardinality (Focus on counting skills) Focus on the ' five-ness of 5' using one hand and the die pattern of 5. My Day and night (block 6) Comparison of sets by matching using the language more than, fewer Finding a balance (Sp Block 2) Composition – explore the concept of whole and part. Explore and compare capacity (Sp Block 2) Composition – Focus on the composition of 3, 4 and 5			
Understanding the World	Chronology: Use the language of time when talking about past/present events in their own lives and in the lives of others including people they have learnt about through books.  Enquiry: Find out about key historical events and why and how we celebrate today? Remembrance Day, Christmas Day, Diwali. Ask questions, use different sources to find answers including books. Comment on images of familiar situations in the past.  Continue to develop a sense of continuity and change by being able to compare characters from stories.  Respect: Recognise that people have different beliefs and celebrate special times in different ways. Recognise some similarities and differences between life in this country and life in other countries.  LYFTA - Look closely at and make comparisons between this country and the lives of people in other countries within the world (homes around the world)  Computing Barefoot Computing — Winter Warmers Mapping: Use technology e.g., a BeeBot and begin to show spatial awareness. Use positional language i.e., under, beside, on top etc.			
Expressive Arts and Design	Artist Study: Kusama, Mondrian, Kandinsky  YAYOI KUSAMA Covered Desyrhing in Dots and Want's Sory.  Piet  Mondrian  Activities For Kings  Sing in a group or on their own, increasingly matching the pitch and following the melody.	Explore, use, and refine a variety of artistic effects to express their ideas and feelings.  Explore and engage in music making and dance, performing solo or in groups.		

# Cayton School

Autumn 2 2024 Medium Term Plan

Refer to Art and Design progression map to facilitate progression through child led interests.		
Poetry basket: Point Hat, Wise Old Owl, Who has seen the wind, Cup of tea, Mice and Shoes		
Charanga – Music  My Stories:  I'm a little Teapot, The Grand Old Duke of York, Ring O Roses, Hickory, Dickory, Dock, Not too Difficult, ABC Song.		